ALLIN ONE DISPLAY SOLUTIONS



ALL IN ONE DISPLAY SOLUTIONS

EPSILON CATALOG

ALL IN ONE DISPLAY SOLUTIONS

EPSILON CATALOG

About Us Founded in 1976, Bora Çelik is a made-to-order designer, manufacturer supplier of showroom display panels, situated in Eskisehir, Turkey. Our main product lines consist of, but are not limited to, ceramic display cabinets, display panels, door displays, tile display stands, along with parquet, tile, stone, marble, mosaic displays. We also design and manufacture commercial areas and showrooms that cater to the ceramics and bathroom industries. Our strength comes from our custom design and unique production capabilities, ensuring that both our production and supply organizations are flexible enough to manufacture and deliver any volumes, in short, we can and will deliver any amount of product within the timescale required, without any order restrictions, with branding and packing being decided by our clients. Our highly skilled design team will ensure that all aspects of quality, dimensions, and general design-build meet your expectations, whilst providing a tailored and cost-effective solution to your needs, when productivity is essential. Bora Çelik is here for you, as a trustworthy supplier when you require comprehension, communication, research, and service.

Epsilon Series consist of two main elements as skeleton frames and drawers that can be adapted to many different areas and sizes of products to be displayed. It is designed for the effective use of the area preserving the design integrity of the fair and showroom areas. Epsilon series which is designed with the aim of producing a more organic and modern presentation, exhibition areas provide effective use of space by preserving architectural design integrity. Epsilon Series, which enables the presentation of a wide range of products such as ceramic, tile, stone, book and shelf products in square and rectangular form. It is produced as completely disassembled without the need for a different material and can be easily installed. Epsilon, which also aims to present large-scale products in an aesthetic way, is produced from two main durable materials as wood and metal.



Bora Çelik, which is renewing and developing itself day by day with the products it produces on a national and international scale and global projects, became the owner of the title of "Design Center" by receiving the incentive support of the Ministry of Science, Industry, and Technology to bring the country's economy to an internationally competitive structure.

Who are we Bora Çelik's key success comes from its dynamic, innovative, entrepreneur structure and harmony energy in its own up to now and so it has been. Our company has an 18.000 m² closed area in Eskisehir. Bora Çelik architectural retail design concentrates on exhibition design as converted developed notions for retail strategy into different space type segmentation and architectural structure by creating concept designs.

What we are doing

Design (corporate identity - store - exhibition, etc.) Performance (store concept turn-key/ domestic- foreign) Production (mass production of showroom equipment/custom design production) Frontal design and application (siding/advertising board application etc.) exhibition design + application (domestic foreign)

Epsilon consists of 3 main groups as; Gama A consisting of tables, chairs and drawers, Gama B consisting of metal frame, which is a group product and used for placemaking, Gama C that allows the presentation of armature products.

■ EPSILON SERIES / GAMA-A boracelik



boracelik EPSILON SERIES / GAMA-A



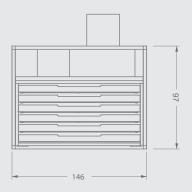
EPSILON SERIES / GAMA-A boracelik



BE001V01

TOTEM

- 146x97x130 cm frame
- 120x120 cm drawer,
- 6 horizantal frame,70 kg Cradle on top 30*60 cm 12 panels



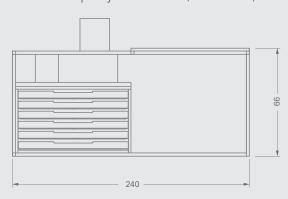






BE001V02

- 240x99x130 cm frame
- 120x120 cm drawer
- 9 horizantal frame, 70 kg Table top adjustable LAM,LACQUER,GLASS,EVA







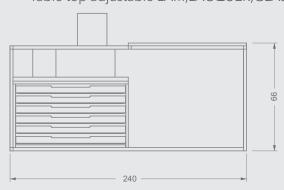
EPSILON SERIES / GAMA-A boracelik



BE001V03

TABLE

- 240x99x130 cm frame
- 120x120 cm drawer,
- 6 horizantal frame,
- 70 kg with cradle on top 30*60 cm 12 panels
- Table top adjustable LAM, LACQUER, GLASS, EVA





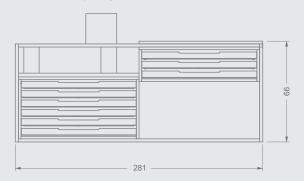




BE001V04

TABLE

- 281x99x130 cm frame
- 120x120 cm drawer,
- 6 horizantal,3 horizantal frame
- 70 kg with cradle on top 30*60 cm 12 panels
- Table top adjustable LAM, LACQUER, GLASS, EVA





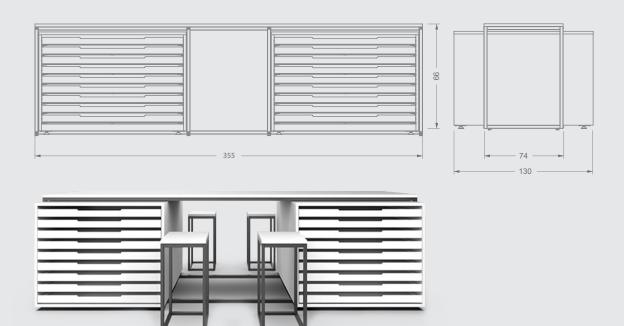


EPSILON SERIES / GAMA-A boracelik




BE001V05

- 355x99x130 cm frame
- 120x120 cm drawer,
- 9+9 horizantal frame,70 kg Table top adjustable LAM,LACQUER,GLASS,EVA







BE010V06

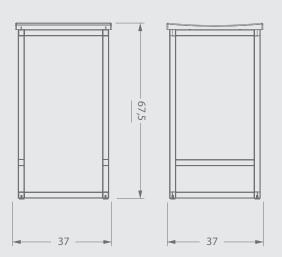
STOOL

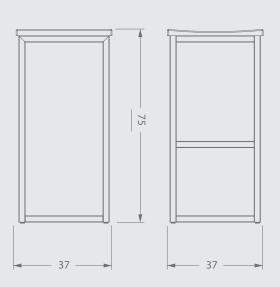
• 37x67,5x37 cm frame stool

BE010V07

STOOL

• 37x75x37 cm frame stool





EPSILON SERIES / GAMA-B boracelik



boracelik EPSILON SERIES/GAMA-B



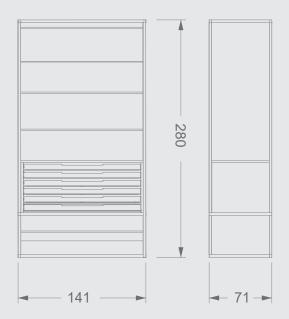
EPSILON SERIES / GAMA-B boracelik





BE002V71

- 141x280x71 cm frame
- 60x120 cm drawer, 6 panels 70 kg MDFLAM technical wall with channel
- 35x35 cm mosaic hanger 20 pcs

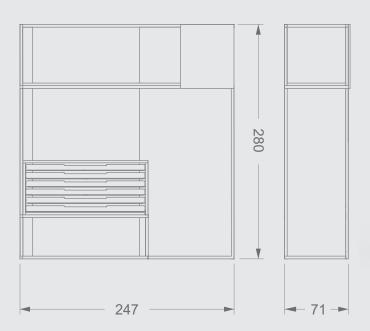






BE002V72

- 247x280x71 cm frame
- 60x120 cm drawer, 6 panels 70 kg
- 10x2 panels 60x120 cm pulling MDFLAM shelf
- Raw chipboard wall
- 65x65 cm front panel(digital print, tile glue,)



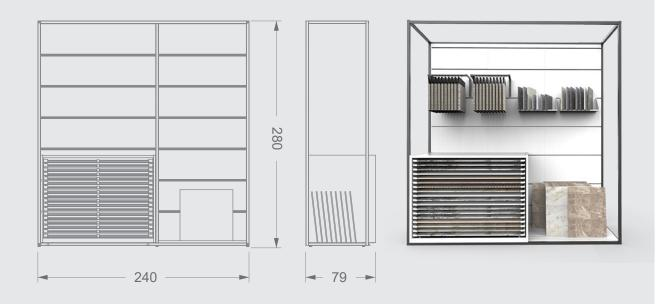


EPSILON SERIES / GAMA-B boracelik



BE002V73

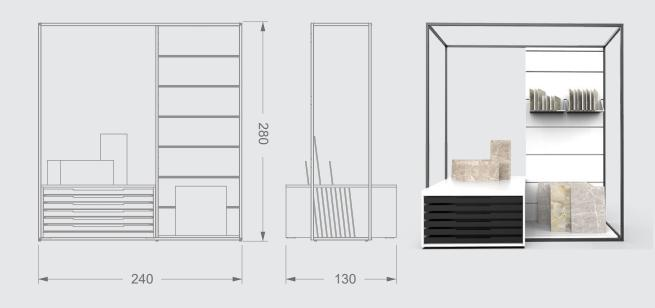
- 240x280x79 cm frame
- 60x120 cm drawer, 18 panels
- 60*60 cm cradles 10 panels
- MDFLAM technical wall with channel
- 35x35 cm mosaic hanger 20 pcs
- Adjustable shelf for small pieces





BE002V74

- 240x280x130 cm frame
- 120x120 cm drawer
- Cradle on top 30*60 cm 10 panels 60*60 cm cradles 10 panels
- MDFLAM technical wall with channel
- Adjustable shelf for small pieces



EPSILON SERIES / GAMA-B boracelik



BE002V75

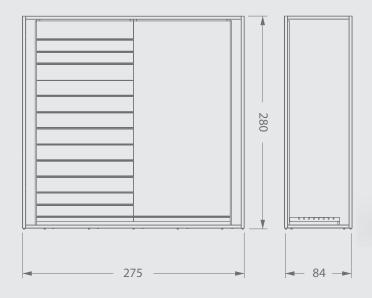
- 240x280x71 cm frame
- OSB wall and flooring for tile covering
- LED lightening system
- Raw chipboard/laminated chipboard,
- Raw MDF/MDFLAM optional





BE002V76

- 275x280x84 cm frame
- OSB wall and flooring for tile covering
- MDFLAM technical wall with channel
- 60X60 cm cradles 8 panels
- Floor panel 121x60/60x60 cm
- LED lightening system



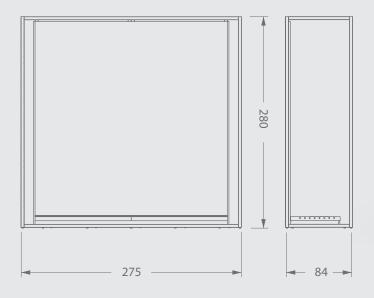


EPSILON SERIES / GAMA-B boracelik



BE002V77

- 275x280x84 cm frame
- OSB wall and flooring for tile covering 60X60/120x120/60x120 cm cradles
- LED lightening system

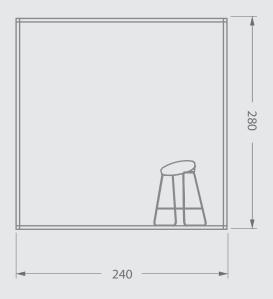






BE002V78

- 240x280x240 cm frame
- OSB wall and flooring for tile covering Raw chipboard/laminated chipboard, Raw MDF/MDFLAM optional



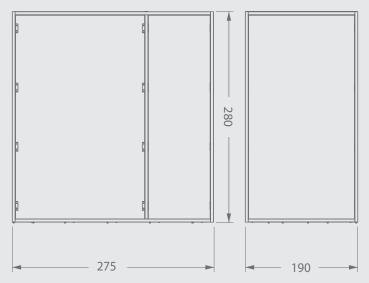


EPSILON SERIES / GAMA-B boracelik



BE002V79

- 275x280x190 cm frame
- OSB wall and flooring for tile covering
- LED lightening system
- For tiles, wood, visuals or didactic panels Raw chipboard/laminatedchipboard, Raw MDF/MDFLAM optional

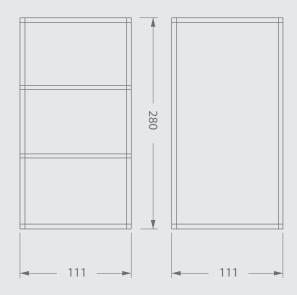






BE002V80

- 111x280x111 cm frame
- OSB wall and flooring for tile covering
- For tiles, wood, visuals or didactic panels Raw chipboard/laminated chipboard, Raw MDF/MDFLAM optional





■ EPSILON SERIES / GAMA-C boracelik





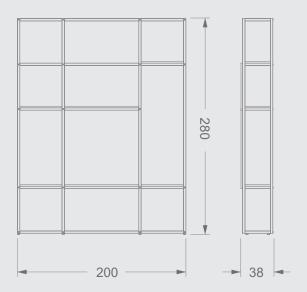
EPSILON SERIES / GAMA-C boracelik



BE003V43

TOTEM

- 200x280x38 cm frame
- Available in different size



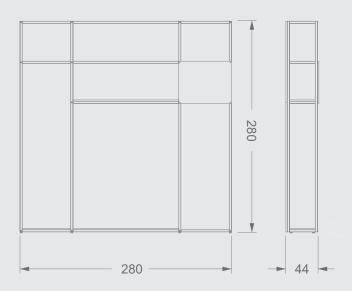




BE003V02

TABLE

- 280x280x44 cm frame
- Available in different size





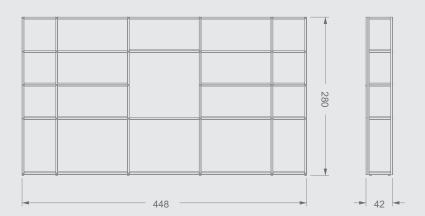
EPSILON SERIES / GAMA-C boracelik



BE003V44

TOTEM

- 448x280x42 cm frame
- Available in different size



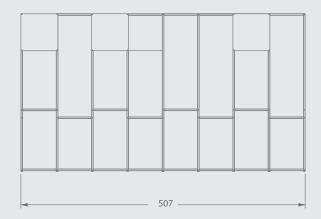




BE003V04

TABLE

- 507x280x64 cm frame
- Available in different size







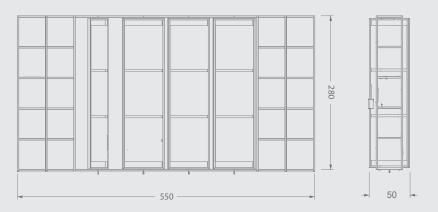
EPSILON SERIES / GAMA-C boracelik



BE030V01

TOTEM

- 550x280x50 cm frame
- 360° rotating MDFLAM panels for accessories







- 95x330x6 cm frame
- For tiles from 120*240 height
- Adjustable frame for tiles of 100,120 or 160 cm





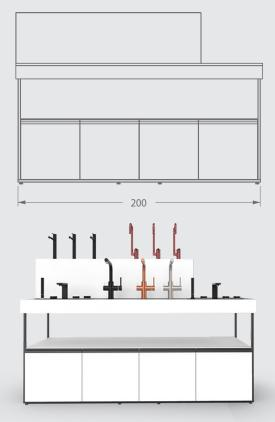


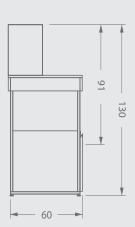
EPSILON SERIES / GAMA-C boracelik



BE030V05

- 200x130x60 cm frame
- 4 pieces drawers

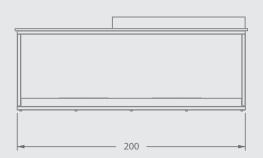




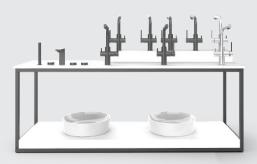


BE030V03


- 200x80x60 cm frame
- Available in different size







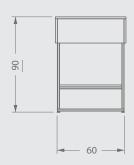
EPSILON SERIES / GAMA-C boracelik




BE030V06

- 240x90x60 cm frame
- Available in different size






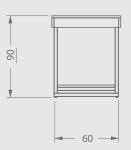




BE030V07

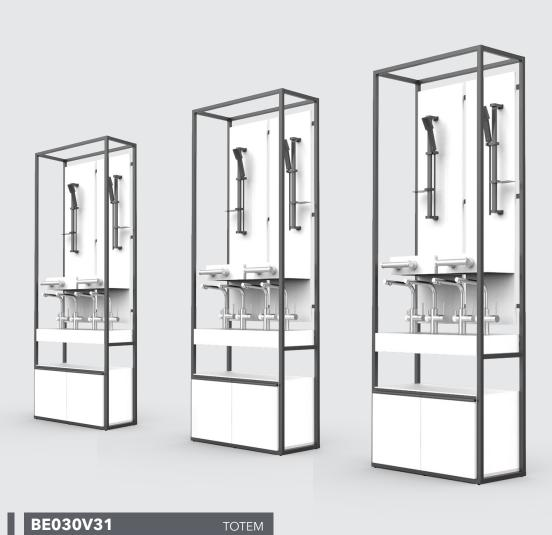
- 240x90x60 cm frame
- Available in different size



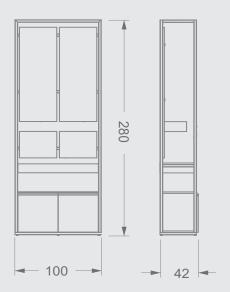





EPSILON SERIES / GAMA-C boracelik



- 100x280x42 cm frame
- 2 pieces drawer







BE030V08

CRADLE

- 125x25x50 cm frame
- 60*60 cm cradles 5*2 panels





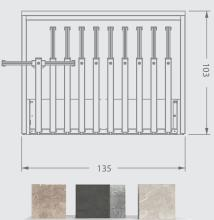


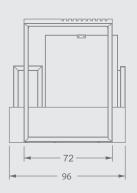
EPSILON SERIES / GAMA-C boracelik




BE030V09

- 135x103x96 cm frame
- 10x2 panels 60x60 cm pulling Top cradles 10 groves












SPAIN



ESKİŞEHİR **TURKEY** CASTELLON **SPAIN** SASSUOLO **ITALY**